This factsheet is as at 28 March 2024 unless otherwise specified.

Xtrackers MSCI Europe Health Care ESG Screened UCITS ETF 1C a sub fund of Xtrackers

At a Glance

- Direct investment in European equities

- Comprised of large and medium sized companies, aiming to represent 85% of the
- Health Care sector - ESG screening methodology

Fund information ISIN LU0292103222 Share class currency EUR Fund Currency EUR 26 June 2007 Fund launch date Domicile Luxembourg Portfolio Methodology Direct Replication Sub-Portfolio Manager DWS Investments UK Ltd Investment Manager DWS Investment GmbH Custodian State Street Bank International GmbH, Luxembourg Branch All-in fee1 0.17% p.a. Capitalising Income treatment NAV per Share EUR 224.39 Total Fund Assets EUR 144.94 Million Total Shares Outstanding 645,910.00 Please see additional information / Glossarv

Listing and trading information							
Exchange	Bloomberg Ticker	Reuters RIC	Trading Currency				
Xetra	DXSE GY	DXSE.DE	EUR				
Stuttgart Stock Exchange	XSDR GS	XSDR.SG	EUR				
London Stock Exchange	XSDR LN	XSDR.L	GBp				

Cumulative performance figures								
	1 Month	3 Months	6 Months	1 Year	3 Years	Annualised Volatility		
Share Class	4.04%	9.18%	9.56%	15.11%	39.35%	16.39%		
Index	4.03%	9.20%	9.61%	15.16%	-	16.15%		
Tracking Difference	0.01%	-0.02%	-0.05%	-0.05%	-	-		
Tracking Error	0.08%	0.05%	0.05%	0.08%	-	-		

Calendar year performance figures

	2019	2020	2021	2022	2023	YTD
Share Class	31.46%	-1.43%	25.25%	-5.70%	10.05%	9.18%
Index	-	-	-	-5.62%	10.12%	9.20%
Tracking Difference	-	-	-	-0.09%	-0.07%	-0.02%
Tracking Error	-	-	-	0.09%	0.08%	0.05%

Reference Index key features

The MSCI Europe Health Care ESG Screened 20-35 Select Index aims to reflect the performance of the Large and mid-cap companies in Developed Market European countries - All securities in the index are classified in the Health Care sector as per the Global Industry Classification

Standard (GICS)

 Veighted by free-float adjusted market capitalisation in accordance with the MSCI Capped Indexes methodology, so the largest group entity within each Index is capped at 35% while all other group entities are capped at 20% with a buffer of 10% applied on these limits at each index rebalancing and additional monthly ad-hoc rebalancing as necessary

Triumuny ad-noc repairing as necessary
- Securities issued by entities failing to meet the following ESG standards, amongst others, are excluded: are associated with controversial weapons, are assigned an MSCI ESG Rating of 'CCC' or are unrated, derive certain revenues from tobacco, conventional weapons, nuclear weapons, civilian firearms, thermal coal, unconventional and/or arctic oil and gas extraction, and palm oil; and any issuer with an MSCI Controversies Score of 0

Additional information on the index, selection and weighting methodology is available at www.msci.com

Key Risks

- -The value of your investment may go down as well as up and past performance does not predict future returns. Investor capital may be at risk up to a total loss.
- The Fund is exposed to the currency markets which may be highly volatile. Large price swings can occur in such markets within very short periods and may result in your investment suffering a loss.
- The value of an investment in shares will depend on a number of factors including, but not limited to, market and economic conditions, sector, geographical region and political events.
- The Fund is exposed to market movements in a single country or region which may be adversely affected by political or economic developments, government action or natural events that do not affect a fund investing in broader markets.
- The Fund has a focus on a single or narrow range of industry, sector or types of companies and performance may not reflect a rise in broader markets



Source: DWS Index Provider

*Restructuring event(s): 01 September 2021 to date Index: MSCI Europe Health Care ESG Screened 20-35 Select Index | Performance shown: ETF NAV (EUR) vs index (EUR)

26 June 2007 to 01 September 2021 Index: Stoxx® Europe 600 Health Care Index | Performance shown: ETF NAV (EUR) vs index (EUR).

Index performance, Tracking Error and Tracking Difference calculations were reset on 01 September 2021.

Rolling	performance	figures
---------	-------------	---------

I.

	3/14 - 3/15	3/15 - 3/16	3/16 - 3/17	3/17 - 3/18	3/18 - 3/19	3/19 - 3/20	3/20 - 3/21	3/21 - 3/22	3/22 - 3/23	3/23 - 3/24	Since Iaunch
Share Class	37.57%	-14.84%	11.73%	-7.86%	18.06%	7.08%	9.04%	22.74%	-1.37%	15.11%	8.64%
Index	-	-	-	-	-	-	-	-	-1.27%	15.16%	-
Tracking Difference	-	-	-	-	-	-	-	-	-0.10%	-0.05%	-
Tracking Error	-	-	-	-	-	-	-	-	0.09%	0.08%	-

Past performance does not predict future returns.

THINK ETF. THINK X.

NWS Xtrackers

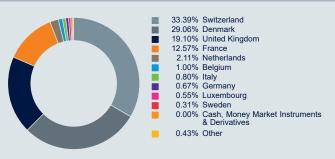
This factsheet is as at 28 March 2024 unless otherwise specified.

Top 10 ETF constituents						
lssuer	ISIN	Weight				
NOVO-NORDISK ORD	DK0062498333	26.70%				
ASTRAZENECA ORD	GB0009895292	13.41%				
NOVARTIS ORD	CH0012005267	12.75%				
ROCHE ORD	CH0012032048	11.49%				
SANOFI SA ORD	FR0000120578	7.17%				
GSK PLC ORD	GB00BN7SWP63	5.69%				
ESSILORLUXOTTICA ORD	FR0000121667	4.28%				
LONZA GRP AG N ORD	CH0013841017	2.86%				
ALCON INC ORD	CH0432492467	2.66%				
ARGEN X NV	NL0010832176	1.50%				
ETF Fundamentals						
ETF PE Ratio (Forward)	14.98					
ETF PE Ratio (Trailing)	27.51					
Number of Securities in the Fund	31					

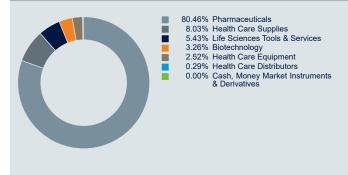
Source: DWS, 28 March 2024

MSCI Europe Health Care ESG Screened UCITS ETF Source: DWS Figures may not always add up to 100.00% due to rounding

ETF Composition by Countries

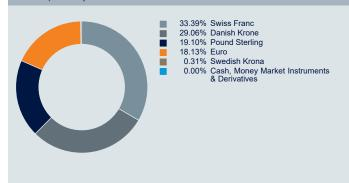


ETF Composition by Sectors



Index information MSCI Europe Health Care ESG Screened 20-35 Select Index Index Name MSCI INC. Index Provider NE734595 Bloomberg Symbol Total Return Net Index Type FUR Index Base Currency Number of Index constituents 30 Quarterly Index Rebalance Frequency Source: Index Provider





Further information on Xtrackers ETFs

Team 2, Boulevard Konrad Adenauer L-1115 Luxembourg Telephone: +352 42 101 8190

DWS Investment S.A. | Xtrackers ETF Hotline: +44 (0)20 7547 1747 Website: www.Xtrackers.com E-Mail: Xtrackers@dws.com

Additional Information

A Glossary of Terms is available at Xtrackers.com.

ETF performance is shown on NAV basis, net of fees and index replication costs. Index performance is calculated on a total return basis. On restructuring event dates, index values are re-based to match the index level of the previous index. Volatility is calculated since launch of the share class.

Disclaimer

Disclaimer
This document is intended as marketing communication does not create any legally binding obligations on the part of DWS Group GmbH & Co. KGaA and/or its affiliates (DWS).
This document does not constitute investment advice. Without limitation, this document does not constitute an offer, an invitation to offer or a recommendation to enter into any transaction.
Before making an investment decision, investors need to consider, with or without the assistance of an investment adviser, whether the investments and strategies described or provided by DWS are appropriate
in light of their particular investment needs, objectives and financial circumstances.
Information in this document has been obtained or derived from sources believed to be reliable and current. However, accuracy or completeness of the sources cannot be guaranteed.
According to the information in the sales prospectus distribution of the products mentioned in this document is subject to restrictions of the relevant jurisdictions. This document and the information contained herein
may only be distributed and published in jurisdictions in which such distribution and publication is permissible in accordance with applicable law in those jurisdictions. Direct or indirect distribution of this document
is prohibited in the USA as well as to or for the account of US persons and persons residing in the USA.
Xtrackers is an undertaking for collective investment in transferable securities (UCITS) in accordance with the applicable laws and regulations and set up as open-ended investment company with variable capital
and segregated liability amongst its respective compartments.

Xtrackers is an undertaking for collective investment in transferable securities (UCITS) in accordance with the applicable laws and regulations and set up as open-ended investment company with variable capital and segregated liability amongst its respective compartments. Investors must buy and must usually sell shares in Xtrackers UCITS ETFs on a secondary market with the assistance of an intermediary (e.g. a stockbroker) and may incur fees for doing so. In addition, investors may pay more than the current net asset value when buying shares and may receive less than the current net asset value when selling them. Before making any investment decision, investors should refer to the Risk Factors in the Prospectus and Key Information Document. Tax treatment of the Xtrackers UCITS ETFs depends on the individual circumstances of each investor. Xtrackers is incorporated in the Grand Duchy of Luxembourg, is registered with the Luxembourg Trade and Companies' Register under number B-119.899 and has its registered office at 49, avenue J.F. Kennedy, L-1855 Luxembourg. DWS Investment S.A. acts as the management company of Xtrackers. The Investment Company may decide to terminate the arrangements made for the marketing of this fund. Complete information on the Fund, including all risks and costs, can be found in the relevant current prospectus. Together with the relevant key information document, these constitute the only binding sales documents for the Fund in Newstore they down on in English from DWS Investment S.A. acts on the single they with regulatory information, as well as the danauer, L-1115 Luxembourg, in printed form free of charge, or available in respective languages from Germany: https://eff.dws.com/ie-at/ Belgium: https://eff.dws.com/ie-at/ Belgium: https://eff.dws.com/ie-at/ Belgium: https://eff.dws.com/ie-ad/ Bully and and Bully and and Bully and

Index Disclaimer

The funds or securities referred to herein are not sponsored, endorsed, or promoted by MSCI, and MSCI bears no liability with respect to any such funds or securities or any index on which such funds or securities are based. The Prospectus of Xtrackers MSCI Europe Health Care ESG Screened UCITS ETF contains a more detailed description of the limited relationship MSCI has with Xtrackers and any related funds.

THINK ETF. THINK X.