ES River and Mercantile UK RECOVERY FUND

CLASS B GBP (Income)

PAST PERFORMANCE

The chart and tables below show the performance of the fund's GBP B (Inc) share class since the launch of the share class on 1 April 2009.

Source: River Global Investors LLP. Fund performance is calculated using midday published prices. Benchmark performance is calculated using close of business mid-market prices. Past performance is not a reliable guide to future results.

PERFORMANCE SINCE INCEPTION



CUMULATIVE PERFORMANCE

	1 month	3 months	1 year	3 years	5 years	10 years	Since inception
B class GBP (Inc) %	-0.4	4.4	-0.7	13.2	32.8	62.6	508.1
MSCI UK IM index %	0.4	3.5	0.7	27.3	26.3	59.1	247.5

DISCRETE 12 MONTH PERFORMANCE

	12 months to 29/02/2020	12 months to 28/02/2021	12 months to 28/02/2022	12 months to 28/02/2023	12 months to 29/02/2024
B class GBP (Inc) %	-2.8	20.7	8.3	5.4	-0.7
MSCI UK IM index	-2.4	1.7	17.2	7.9	0.7

TOP 5 PERFORMANCE CONTRIBUTORS & DETRACTORS (%)

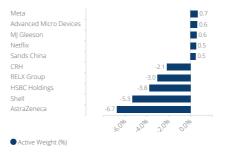
The best and worst contributors to the fund's performance relative to the benchmark



Source: River Global Investors LLP

TOP 5 OVERWEIGHTS & UNDERWEIGHTS (%)

The securities in which the portfolio weight differs most from that of the benchmark



Source: River Global Investors LLP



INVESTMENT OBJECTIVE

To grow the value of your investment (known as "capital growth") in excess of the MSCI United Kingdom Investable Market Index (IMI) net total return (the "Benchmark") over a rolling 5-year period, after the deduction of all fees

PORTFOLIO MANAGER

Hugh Sergeant

PORTFOLIO & RISK CHARACTERISTICS

406
13.9%
10.8%
1.19
59.7%

KEY FACTS

Fund launch date	17/07/2008
Share class launch date	01/04/2009
Benchmark name MSCI l	Jnited Kingdom IMI
IA sector	UK All Companies
Total fund size	£170.9M
Domicile	UK
Fund type	UK UCITS
SEDOL	B614J05
ISIN	GB00B614J053
Bloomberg	RMUKEBB
Distribution type	Income

FEES & CHARGES

Initial Charge	Up to 5.25%
AMC	1.00%
Ongoing Charge (including AN	IC) 1.12%

DEALING INFORMATION

Dealing frequency	Daily
Dealing cut-off time	12pm (UK)
Valuation point	12pm (UK)
Settlement	T+4
Minimum investment	£1,000

SYNTHETIC RISK & REWARD INDICATOR (SRRI)

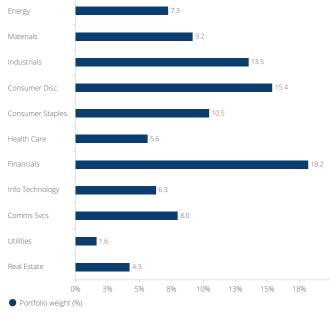
				6	7
Lower	risk			High	ner risk
Typically lower rewards			Тур	-	higher

CONTACT DETAILS

Telephone Email 0345 603 3618 etfs@bnymellon.com

SECTOR WEIGHTS (%)

Portfolio weightings within specific sectors.



TOP 10 HOLDINGS (%)

The ten largest positions by weight held in the portfolio.

	Weight (%)
Unilever	2.3
BP	2.3
Shell	2.1
Rio Tinto	2.0
GSK	1.8
HSBC Holdings	1.7
Lloyds Bank	1.6
Barclays	1.4
Anglo American	1.3
Prudential	1.3

Source: River Global Investors LLP

Source: River Global Investors LLP

MARKET CAPITALISATION (%)

Comparison of portfolio and benchmark weightings across a range of sizes based on company value.

	Fund (%)	Benchmark (%)	Active (%)
Mega Cap £20bn+	35.9	67.2	-31.3
Large Cap £4bn-£20bn	16.6	21.2	-4.7
Mid Cap £2bn-£4bn	6.1	5.0	1.1
Small Cap £100m-£2bn	34.8	6.6	28.2
Micro Cap £0m-£100m	6.5	0.0	6.5

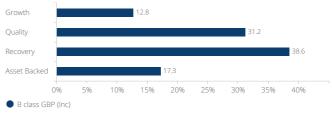
Source: River Global Investors LLP

FUND RATINGS



CATEGORIES OF POTENTIAL (%)

The weighting of the portfolio across the four categories of potential, related to stages of a company's life cycle.



Source: River Global Investors LLP

OTHER INFORMATION

 Authorised Corporate Director
 Equity Trustees Fund Services Ltd

 Investment Manager
 River Global Investors LLP

 Depositary
 The Bank of New York Mellon (International) Limited

This fund was renamed on 1 July 2018. It was previously known as the R&M UK Equity Long Term Recovery Fund.

IMPORTANT INFORMATION

This document has been prepared by **River Global Investors LLP ("RGI")**. **RGI** is authorised and regulated in the United Kingdom by the Financial Conduct Authority (Firm Reference No. 453087) and is registered in England (Company No. OC317647), with its registered office at 30 Coleman Street, London EC2R 5AL. Equity Trustees Fund Services Ltd is the Authorised Corporate Director (the "ACD") of the **ES River and Mercantile Funds** ICVC and of its sub-funds, including this fund. The ACD is authorised in the United Kingdom and regulated by the Financial Conduct Authority (FRN 227807) and has its registered office at Pountney Hill House, 4th floor, 6 Laurence Pountney Hill, London EC4R 0BL.

For further information on the fund including the specific risks and the overall risk profile of the fund, as well as the share classes within, please refer to the **ES River and Mercantile Funds** ICVC Prospectus and the Key Investor Information Documents (KIIDs) (available on **river.global**).

This document is intended for use by individuals who are familiar with investment terminology. Please contact your financial adviser if you need an explanation of the terms used.

The value of investments and any income generated may go down as well as up and is not guaranteed. An investor may not get back the amount originally invested. Past performance is not a reliable guide to future results. Changes in exchange rates may have an adverse effect on the value, price or income of investments. The information and opinions contained in this document are subject to updating and verification and may be subject to amendment. The information and opinions do not purport to be full or complete. No representation, warranty, or undertaking, express or limited, is given as to the accuracy or completeness of the information or opinions contained in this document by **RGI**, its partners or employees. No liability is accepted by such persons for the accuracy or completeness of any such information or opinions. As such, no reliance may be placed for any purpose on the information and opinions contained in this document.

Please note that individual securities named in this report may be held by employees or partners of **RGI** or persons closely associated with them, personally for their own accounts. The interests of clients are protected by the operation of a conflicts of interest policy and associated systems and controls which prevent personal dealing in situations which would lead to any detriment to a client.

The information in this document has been issued and approved by **RGI** as a financial promotion for the purpose of section 21 of the Financial Services and Markets Act 2000. **RGI** does not act for you in any way in relation to the investment and investment activity to which this document relates. In particular, except as may otherwise be formally agreed in writing, **RGI** will not provide any investment services to you and/or advise you in the merits of, or make any recommendation to you in relation to, the terms of any transaction. No representative of **RGI** is authorised to behave in any way which would lead you to believe otherwise. **RGI** is therefore not responsible for providing you with the protections afforded to its clients and you should seek your own independent legal, investment and tax advice as you see fit. The information contained in this document is neither an offer for sale nor a solicitation of an offer to buy securities. This document should not be used as the basis for any investment decision.

The Global Industry Classification Standard ("GICS") was developed by and is the exclusive property and a service mark of MSCI Inc ("MSCI") and Standard & Poor's, a division of The McGraw-Hill Companies, Inc. ("S&P") and is licensed for use by **RGI**. Neither MSCI, S&P nor any third party involved in making or compiling the GICS or any GICS classifications makes any express or implied warranties or representations with respect to such standard or classification (or the results to be obtained by the use thereof), and all such parties hereby expressly disclaim all warranties of originality, accuracy, completeness, merchantability and fitness for a particular purpose with respect to any of such standard or classification. Without limiting any of the foregoing, in no event shall MSCI, S&P, any of their affiliates or any third party involved in making or compiling the GICS or any GICS classifications have any liability for any direct, indirect, special, punitive, consequential or any other damages (including lost profits) even if notified of the possibility of such damages. Neither MSCI nor any other party involved in or related to compiling, computing or creating the MSCI data makes any express or implied warranties or representations with respect to such data (or the results to be obtained by the use thereof), and all such parties hereby expressly disclaim all warranties of originality, accuracy, completeness, merchantability or fitness for a particular purpose with respect to any other damages (including lost profits) even if notified of the possibility of such damages. Neither MSCI nor any other results to be obtained by the use thereof), and all such parties hereby expressly disclaim all warranties of originality, accuracy, completeness, merchantability or fitness for a particular purpose with respect to any such data. Without limiting any of the foregoing, in no event shall MSCI, any of its affiliates or any third party involved in or related to compiling, computing or creating the data have any liability for a