

IFSL Marlborough UK Micro-Cap Growth (Class P Acc [GBP])

April 2024

Benchmark

Benchmark FTSE Small Cap Ex Invest Trust TR GBP IA sector UK Smaller Companies

Identification Codes

Sedol code	B8F8YX5
Mex code	FMIORW
ISIN code	GB00B8F8YX59

Fund Overview

Price	Bid 770.03p
	Offer 770.03p (02/04/2024)
Historic yield	0.12%
Fund size	£609.8m
Number of holdings	168
Portfolio turnover rate	24.93%

Charges

Initial charge	0.00%
Exit charge	None
Performance fees	No
Ongoing Charges	0.78%

Fund Background

Daily 12:00
Unit Trust
31/12/2012
£1.00
Pound Sterling
United Kingdom
Yes
Yes

Dealing

Settlement period: buy	4 days
Settlement period: sell	4 days
Pricing basis	Forward

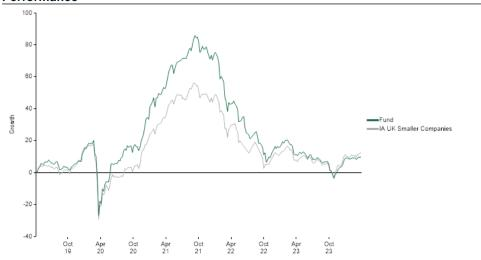
Distribution Dates

Ex dividend date(s)	Income payment date (s)
31st July	30th September

Aims

The aim of the Fund is to increase the value of your investment by more than any increase in the FTSE SmallCap Index (ex-Investment Companies), after any charges have been taken out of the Fund, over any 5 year period. However, there is no certainty this will be achieved.

Performance



Cumulative Performance (%)

	1 year	3 years	5 years	10 years
Fund	-1.28%	-28.27%	9.27%	71.60%
Sector	4.78%	-16.33%	14.54%	61.65%
Rank	40/45	40/44	35/43	19/39
Quartile	4	4	4	2

Discrete Performance (%) - to last month end

	03/23 to 03/24	03/22 to 03/23	03/21 to 03/22	03/20 to 03/21	03/19 to 03/20
Fund	-1.28%	-22.20%	-6.62%	88.34%	-19.12%

Fund Managers



12 yrs, 2 mths



Name: Guy Feld

Eustace Santa Barbara 3 yrs, 3 mths

Group Details

Manager for:

Group address	Marlborough House, 59 Chorley New Road, Bolton, BL1 4QP
Group telephone	0808 145 2500
Dealing telephone	0808 145 2501
Email	service@marlboroughgroup.com
Homepage	www.marlboroughgroup.com
Fax number	01204 533045

Capital is at risk. The value and income from investments can go down as well as up and are not guaranteed. An investor may get back significantly less than they invest. Past performance is not a reliable indicator of current or future performance and should not be the sole factor considered when selecting funds.

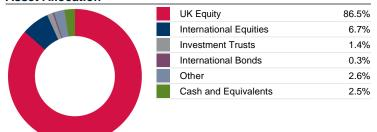
IFSL Marlborough UK Micro-Cap Growth (Class P Acc [GBP])

April 2024

Top 10 Holdi	ngs
--------------	-----

Name	% Weight	Country	Sector
1 IQGEO GROUP	2.7	United Kingdom	Technology
2 TRUSTPILOT GROUP	2.4	United Kingdom	Technology
3 ALPHA GROUP INTERNATIONAL LTD	2.3	United Kingdom	Financials
4 GLOBALDATA	2.2	United Kingdom	Consumer Discretionary
5 BOKU INC	1.8	United States	Industrials
6 TRACSIS	1.6	United Kingdom	Technology
7 CELEBRUS TECHNOLOGIES	1.6	United Kingdom	Technology
8 ACTIVEOPS	1.5	United Kingdom	Technology
9 SIGMAROC	1.5	United Kingdom	Industrials
10 PAN AFRICAN RESOURCES	1.5	United Kingdom	Basic Materials





Regional Allocation



Industry Sector Breakdown

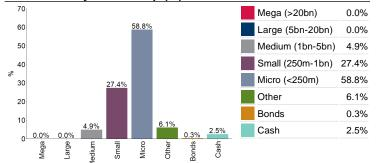
Equities	
Technology	29.6%
Industrials	23.0%
Consumer Discretionary	14.1%
Financials	10.7%
Health Care	5.7%
Basic Materials	5.5%
Energy	3.1%
Telecommunications	1.3%

Bonds	
Others	
Non-Classified	3.0%
Consumer Staples	1.4%
Real Estate	0.1%
Cash and Equivalents	2.5%

Top Country Weightings

United Kingdom	86.5%
United States	3.9%
Israel	1.6%
Canada	1.0%
Singapore	0.5%
Other	4.0%
Cash	2.5%

Breakdown By Market Cap (%)



Please be advised the associated risks for the above data are available on page 3.



Data for the above tables is sourced by Investment Fund Services Limited (IFSL) and presented by Broadridge Financial Solutions Inc. Allocations are subject to change.

This fact sheet may also contain data provided by FTSE International Limited ("FTSE") © FTSE 2024. "FTSE®" is a trade mark of the London Stock Exchange Group companies and is used by FTSE International Limited under licence. All rights in the FTSE indices and / or FTSE ratings vest in FTSE and/or its licensors. Neither FTSE nor its licensors accept any liability for any errors or omissions in the FTSE indices and / or FTSE ratings or underlying data. No further distribution of FTSE Data is permitted without FTSE's express written consent.

Capital is at risk. The value and income from investments can go down as well as up and are not guaranteed. An investor may get back significantly less than they invest. Past performance is not a reliable indicator of current or future performance and should not be the sole factor considered when selecting funds. The Fund will be exposed to stock markets and market conditions can change rapidly. Prices can move irrationally and be affected unpredictably by diverse factors, including political and economic events. The Fund will be exposed to smaller companies which are typically riskier than larger, more established companies. Difficulty in trading may arise, resulting in a negative impact on your investment. Shares in smaller companies may be harder to sell at a desired price and/or in a timely manner, specially in difficult market conditions. The Fund invests may be less predictable than usual. This may make it harder to sell at a desired price and/or in a timely manner. In extreme market conditions redemptions In the underlying funds or the Fund itself may be deferred or suspended.

This document is provided for general information purposes only and is not personal advice to anyone to invest in any fund or product. The Elite Rating™ system is proprietary to FundCalibre Ltd, but should not be taken as a recommendation.

The Key Investor Information Documents and the Prospectuses for all funds are available, in English, free of charge and can be obtained directly using the contact details in the Group Details section. They can also be downloaded from www.marlboroughgroup.com. An investor must always read these before investing. Information taken from trade and other sources is believed to be reliable, although we don't represent this as accurate or complete and it shouldn't be relied upon as such. Calls may be recorded for training and monitoring purposes.

Issued by Marlborough Investment Management Limited, authorised and regulated by the Financial Conduct Authority (reference number 115231). Registered office: Marlborough House, 59 Chorley New Road, Bolton, BL1 4QP. Registered in England No. 02061177.

Data accurate as of 02/04/2024.