FACTSHEET

31/03/2024

BOND

Key Information (Source: Amundi)

Net Asset Value (NAV): 840.52 (HKD) NAV and AUM as of: 29/03/2024 Assets Under Management (AUM): 10,986.10 (million HKD) ISIN code: LU2338178481

Benchmark

100% BLOOMBERG BARCLAYS GLOBAL **AGGREGATE US TREASURIES 7-10 YEARS HKD**

HEDGED INDEX

Date of the first NAV: 26/08/2021 First NAV: 1,000.00 (HKD)

switching, redeeming and/or transferring shares."

Replication type: Physical

Objective and Investment Policy

The Lyxor US Treasury 7-10Y (DR) UCITS ETF Monthly Hedged to HKD - Acc is a UCITS compliant exchange traded fund that aims to track the Bloomberg Barclays U.S. Treasury 7-10 Year TR Index. The HKD-hedged share class offers the simplicity of a monthly currency hedge mechanism that is embedded in the investment product. representing an efficient solution to manage the foreign-exchange risk.

Risk Indicator (Source: Fund Admin)



The risk indicator assumes you keep the product for 3

The summary risk indicator is a guide to the level of risk of this product compared to other products. It shows how likely it is that the product will lose money because of movement in the markets or because we are not able to pay

It is important for potential investors to evaluate the risks described below and in the fund prospectus which can be found on www.amundietf.com

CAPITAL AT RISK: ETFs are tracking instruments: Their risk profile is similar to a

CAPITAL AT RISK: ETFs are tracking instruments: Their risk profile is similar to a direct investment in the Underlying Index. Investors' capital is fully at risk and investors may not get back the amount originally invested.

REPLICATION RISK: The fund objectives might not be reached due to unexpected events on the underlying markets which will impact the index calculation and the efficient fund replication.

COUNTERPARTY RISK: Investors are exposed to risks resulting from the use of an OTC Swap with MORGAN STANLEY BANK AG, SOCIETE GENERALE. In-line with UCITS guidelines, the exposure to the counterparty cannot exceed 10% of the total fund assets. Pusically replicated ETFs may have counterparty risk. the total fund assets. Physically replicated ETFs may have counterparty risk

the total fund assets. Physically replicated EIFs may have counterparty risk resulting from the use of a Securities Lending Programme.

UNDERLYING RISK: The Underlying Index of a Amundi EIF may be complex and volatile. When investing in commodities, the Underlying Index is calculated with reference to commodity futures contracts exposing the investor to a liquidity risk linked to costs such as cost of carry and transportation. EIFs exposed to Emerging Markets carry a greater risk of potential loss than investment in Developed Markets as they are exposed to a wide range of unpredictable Emerging Market risks. nerging Market risks.

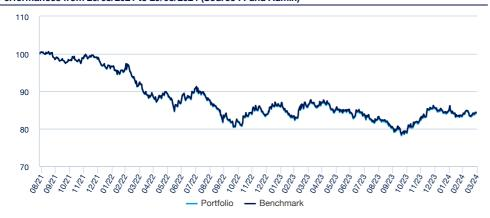
CURRENCY RISK: ETFs may be exposed to currency risk if the ETF is denominated in a currency different to that of the Underlying Index they are tracking. This means that exchange rate fluctuations could have a negative or positive effect on returns.

positive effect on returns.

LIQUIDITY RISK: Liquidity is provided by registered market-makers on the respective stock exchange where the ETF is listed. On-exchange liquidity may be limited as a result of a suspension in the underlying market represented by the Underlying Index tracked by the ETF; a failure in the systems of one of the relevant stock exchanges, The market-maker systems; or an abnormal trading

Returns (Source: Fund Admin) - Past performance does not predict future returns

Performances from 26/08/2021 to 29/03/2024 (Source: Fund Admin)



« Technical net asset values may be calculated and published for any calendar day (excluding Saturdays and Sundays) that is neither a business day nor a transaction day. These technical net asset values are merely indicative and will not be the basis for purchasing,

Cumulative returns* (Source: Fund Admin)

	YTD	1 month	3 months	1 year	3 years	5 years	10 years
Since	29/12/2023	29/02/2024	29/12/2023	31/03/2023	-	-	-
Portfolio	-1.72%	0.62%	-1.72%	-2.43%	-	-	_
Benchmark	-1.68%	0.73%	-1.68%	-2.35%	-	-	-
Spread	-0.04%	-0.11%	-0.04%	-0.08%	_	_	_

Calendar year performance* (Source: Fund Admin)

	2023	2022	2021	2020	2019
Portfolio	2.38%	-15.56%	-	-	-
Benchmark	2.44%	-15.41%	-	-	-
Spread	-0.06%	-0.16%	-	-	-

* Source : Amundi, The above cover complete periods of 12 months for each calendar vear. Past performance is no predictor of current and future results and does not guarantee future yield. Any losses or gains do not take into consideration any costs, commissions and fees incurred by the investor in the issue and buyout of the shares (e.g. taxes, brokerage fees or other commissions deducted by the financial intermediary). If performance is calculated in a currency other than the euro, any losses or gains generated can thereby be affected by exchange rate fluctuations (both upward and downward). The discrepancy accounts for the performance difference between the portfolio and the index.

Risk indicators (Source: Fund Admin) *

	1 year	3 years
Portfolio volatility	7.65%	-
Benchmark volatility	7.66%	-
Ex-post Tracking Error	0.19%	-
Sharne ratio	-0.74	_

* Volatility is a statistical indicator that measures an asset's variations around its average value. For example, market variations of +/- 1.5% per day correspond to a volatility of 25% per year.

The Tracking Error represents the annualised volatility of the performance differences between the ETF and the benchmark







Description of the Index

The index is representative of the performance of US Treasury bonds with maturities of at least 7 years and no more than 10 years, with a minimum outstanding amount of USD 300m.

Portfolio Data (Source: Amundi)

Information (Source:	Amundi)
---------------	---------	---------

Asset class : Bond Exposure : USA

Holdings: 12

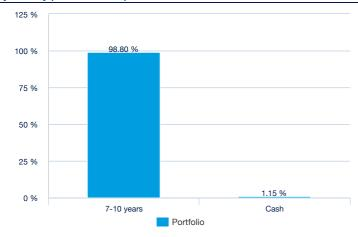
Portfolio Indicators (Source: Fund Admin)

	Portfolio
Modified duration ¹	7.18
Median rating ²	AA+
Yield To Maturity	4.14%

 $^{^{\}rm 1}$ Modified duration (in points) estimates a bond portfolio's percentage price change for 1% change in yield

Portfolio Breakdown (Source: Amundi)

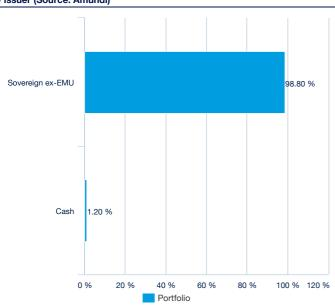
By maturity (Source: Amundi)



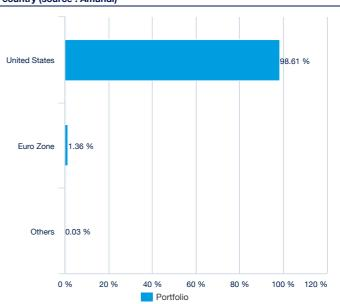
By rating (source : Amundi)



By issuer (Source: Amundi)



By country (source : Amundi)





² Based on cash bonds and CDS but excludes other types of derivatives





Principal characteristics (Source : Amundi)

Fund structure	SICAV under Luxembourg law			
UCITS compliant	UCITS			
Management Company	Amundi Luxembourg SA			
Administrator	SOCIETE GENERALE LUXEMBOURG			
Custodian	SOCIETE GENERALE LUXEMBOURG			
Independent auditor	PRICEWATERHOUSECOOPERS LUXEMBOURG			
Share-class inception date	26/08/2021			
Share-class reference currency	HKD			
Classification	Not applicable			
Type of shares	Accumulation			
ISIN code	LU2338178481			
Minimum investment to the secondary market	1 Share(s)			
Frequency of NAV calculation	Daily			
Ongoing charges	0.05% (realized) - 02/06/2023			
Entry charge (maximum)	0.01%			
Exit charge (maximum)	0.01%			
Fiscal year end	September			

Listing data (source : Amundi)

Place	Hours	CCY	Mnemo	Bloomberg Ticker	Bloomberg iNAV	Reuters RIC	Reuters iNAV
Nyse Euronext Paris	9:00 - 17:30	HKD	U710H	U710H FP	U710HKIV	U710HK.PA	U710HKIV

Contact

Spain

+33 (0)1 76 32 65 76
+49 (0) 800 111 1928
+39 02 0065 2965
+41 44 588 99 36
+41 22 316 01 51
+44 (0) 20 7 074 9598
+44 (0) 800 260 5644
+31 20 794 04 79
+46 8 5348 2271
+65 64 39 93 50

+34 914 36 72 45

Amundi contact

Amundi ETF 90 bd Pasteur CS 21564 75 730 Paris Cedex 15 - France Hotline: +33 (0)1 76 32 47 74 info@amundietf.com

ETF Capital Markets contact

Téléphone +33 (0)1 76 32 19 93
Bloomberg IB Chat Capital Markets Amundi ETF
Capital Markets Amundi HK ETF







Index Providers

BLOOMBERG® is a trademark and service mark of Bloomberg Finance L.P. and its affiliates (collectively "Bloomberg"). BARCLAYS® is a trademark and service mark of Barclays Bank Plc (collectively with its affiliates, "Barclays"), used under license. Bloomberg or Bloomberg's licensors, including Barclays, own all proprietary rights in the Bloomberg Barclays Indices.

Neither Bloomberg nor Barclays is affiliated with the management company, and neither approves, endorses, reviews or recommends the Sub-Fund. Neither Bloomberg nor Barclays guarantees the timeliness, accurateness or completeness of any data or information relating to the Index, and neither shall be liable in any way to he management company, investors in the Sub-Fund or other third parties in respect of theuse or accuracy of the Benchmark Index or any data included therein.

Important information

This document is of a commercial nature and not of a regulatory nature.

It is each investor's responsibility to ascertain that it is authorised to subscribe, or invest into this product.

Prior to investing in the product, investors should seek independent financial, tax, accounting and legal advice.

Amundi US Treasury Bond 7-10Y is an investment company with Variable Capital (SICAV) incorporated under Luxembourg Law, listed on the official list of Undertakings for Collective Investment, authorised under Part I of the Luxembourg Law of 17th December 2010 (the "2010 Law") on Undertakings for Collective Investment in accordance with provisions of the Directive 2009/65/EC (the"2009 Directive") and subject to the supervision of the Commission de Surveillance du Secteur Financier (CSSF). The product is a sub-fund of Amundi US Treasury Bond 7-10Y and has been approved by the CSSF and has been notified to the AMF to be marketed in France.

Amundi Asset Management ("Amundi AM") recommend that investors read carefully the "risk factors" section of the product's prospectus and the "Risk and reward" section of the Key Investor Information Document (KIID). The prospectus in English and the KIID in French are available free of charge on wwww.amundietf.com or upon request to info@amundietf.com or upon request to <a href="mailto:info@amundietf.co

The attention of investors is drawn to the fact that, the prospectus is only available in English.

Units of a specific UCITS ETF managed by an asset manager and purchased on the secondary market cannot usually be sold directly back to the asset manager itself. Investors must buy and sell units on a secondary market with the assistance of an intermediary (e.g. a stockbroker) and may incur fees for doing so. In addition, investors may pay more than the current net asset value when buying units and may receive less than the current net asset value when selling them.

Updated composition of the product's investment portfolio is available on www.amundietf.com. In addition, the indicative net asset value is published on the Reuters and Bloomberg pages of the product, and might also be mentioned on the websites of the stock exchanges where the product is listed.

There is no guarantee that the fund's objective will be met. The fund may not always be able to replicate exactly the performance of the index (or indices).

This product includes a risk of capital loss. The redemption value of this product may be less than the amount initially invested. In a worst case scenario, investors could sustain the loss of their entire investment.

The index referred to herein (the "Index") is not sponsored, approved or sold by Amundi Asset Management ("Amundi AM"). Amundi AM shall not assume any responsibility in this respect. The accuracy, completeness or relevance of the information which has been drawn from external sources is not guaranteed although it is drawn from sources reasonably believed to be reliable. Subject to any applicable law, Amundi AM shall not assume any liability in this respect. The market information displayed in this document is based on data at a given moment and may change from time to time.

THIS DOCUMENT DOES NOT CONSTITUTE AN OFFER FOR SALE OF SECURITIES IN THE UNITED STATES OF AMERICA. THE PRODUCT HEREIN DESCRIBED WILL NOT BEREGISTERED UNDER THE U.S. SECURITIES ACT OF 1933, AS AMENDED (THE "U.S. SECURITIES ACT") AND MAY NOT BE OFFERED OR SOLD IN THE UNITED STATES OF AMERICAWITHOUT BEING REGISTERED OR BEING EXEMPTED FROM REGISTRATION UNDER THE U.S. SECURITIES ACT.

This factsheet is issued by Amundi Asset Management, société anonyme à directoire et conseil de surveillance having its registered office at 91-93, boulevard Pasteur, 75015Paris (France), 419 223 375 RCS Nanterre, authorized and regulated by the Autorité des marchés financiers (AMF). Amundi AM is represented in the UK by Amundi Asset Management UK LLP, which isauthorized and regulated by Financial Conduct Authority in the UK.

