Lyxor Global Gender Equality (DR) UCITS ETF - Acc

FACTSHEET 31/03/2024

EQUITY

Key Information (Source: Amundi)

Net Asset Value (NAV): 15.37 (USD) NAV and AUM as of: 28/03/2024 Assets Under Management (AUM): 61.66 (million USD)

ISIN code: LU1691909508 Replication type: Physical

100% SOLACTIVE EQUILEAP GLOBAL GENDER

EQUALITY NET TOTAL RETURN Date of the first NAV: 12/10/2017 First NAV: 100.00 (USD)

Objective and Investment Policy

The Lyxor Global Gender Equality (DR) UCITS ETF -Acc is a UCITS compliant exchange traded fund that aims to track the Solactive Equileap Global Gender Equality Net Total Return Index.

Risk Indicator (Source: Fund Admin)



The risk indicator assumes you keep the product for 5

The summary risk indicator is a guide to the level of risk of this product compared to other products. It shows how likely it is that the product will lose money because of movement in the markets or because we are not able to pay you.

It is important for potential investors to evaluate the risks described below and in the fund prospectus which can be found on www.amundietf.com

CAPITAL AT RISK: ETFs are tracking instruments: Their risk profile is similar to a

CAPITAL AT RISK: ETFs are tracking instruments: Their risk profile is similar to a direct investment in the Underlying Index. Investors' capital is fully at risk and investors may not get back the amount originally invested.

REPLICATION RISK: The fund objectives might not be reached due to unexpected events on the underlying markets which will impact the index calculation and the efficient fund replication.

COUNTERPARTY RISK: Investors are exposed to risks resulting from the use of an OTC Swap with MORGAN STANLEY BANK AG, SOCIETE GENERALE. In-line with UCITS guidelines, the exposure to the counterparty cannot exceed 10% of the total fund assets. Physically replicated ETFs may have counterparty risk. the total fund assets. Physically replicated ETFs may have counterparty risk

the total fund assets. Physically replicated ETFs may have counterparty risk resulting from the use of a Securities Lending Programme.

UNDERLYING RISK: The Underlying Index of a Amundi ETF may be complex and volatile. When investing in commodities, the Underlying Index is calculated with reference to commodity futures contracts exposing the investor to a liquidity risk linked to costs such as cost of carry and transportation. ETFs exposed to Emerging Markets carry a greater risk of potential loss than investment in Developed Markets as they are exposed to a wide range of unpredictable Emerging Market risks. Emerging Market risks.

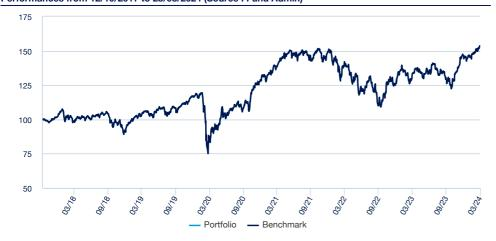
CURRENCY RISK: ETFs may be exposed to currency risk if the ETF is denominated in a currency different to that of the Underlying Index they are tracking. This means that exchange rate fluctuations could have a negative or

positive effect on returns.

LIQUIDITY RISK: Liquidity is provided by registered market-makers on the respective stock exchange where the ETF is listed. On-exchange liquidity may be limited as a result of a suspension in the underlying market represented by the Underlying Index tracked by the ETF; a failure in the systems of one of the relevant stock exchanges, The market-maker systems; or an abnormal trading situation or event.

business day nor a transaction day. These technical net asset values are merely indicative and will not be the basis for purchasing, switching, redeeming and/or transferring shares." Returns (Source: Fund Admin) - Past performance does not predict future returns

Performances from 12/10/2017 to 28/03/2024 (Source: Fund Admin)



« Technical net asset values may be calculated and published for any calendar day (excluding Saturdays and Sundays) that is neither a

Cumulative returns* (Source: Fund Admin)

	YTD	1 month	3 months	1 year	3 years	5 years	10 years
Since	29/12/2023	29/02/2024	29/12/2023	31/03/2023	31/03/2021	29/03/2019	-
Portfolio	4.61%	3.55%	4.61%	15.27%	11.04%	49.63%	-
Benchmark	4.61%	3.55%	4.61%	15.12%	10.93%	49.36%	-
Spread	0.00%	0.00%	0.00%	0.15%	0.11%	0.27%	-

Calendar year performance* (Source: Fund Admin)

	2023	2022	2021	2020	2019	2018	2017	2016	2015	2014
Portfolio	16.91%	-15.82%	16.00%	10.48%	26.25%	-9.31%	-	-	-	-
Benchmark	16.80%	-15.78%	16.00%	10.31%	26.33%	-9.19%	-	-	-	-
Spread	0.11%	-0.04%	0.00%	0.17%	-0.08%	-0.12%	-	-	-	-

Risk indicators (Source: Fund Admin)

	1 year	3 years	Inception to date *
Portfolio volatility	14.24%	16.27%	18.90%
Benchmark volatility	14.23%	16.26%	18.89%
Ex-post Tracking Error	0.11%	0.11%	0.11%
Sharpe ratio	0.68	0.02	0.25

* Volatility is a statistical indicator that measures an asset's variations around its average value. For example, market variations of +/- 1.5% per day correspond to a volatility of 25% per vear.

The Tracking Error indicator measures the performance's difference between the fund and the benchmark

* Source: Amundi. The above cover complete periods of 12 months for each calendar year. Past performance is no predictor of current and future results and does not guarantee future yield. Any losses or gains do not take into consideration any costs, commissions and fees incurred by the investor in the issue and buyout of the shares (e.g. taxes, brokerage fees or other commissions deducted by the financial intermediary). If performance is calculated in a currency other than the euro, any losses or gains generated can thereby be affected by exchange rate fluctuations (both upward and downward). The discrepancy accounts for the performance difference between the portfolio and the index









Index Data (Source: Amundi)

Description of the Index

The Solactive Equileap Global Gender Equality Net Total Return Index is an equally weighted benchmark of 150 companies from around the world that score highly for gender equality according to the 19 criteria defined by Equileap, an independent gender equality research organisation. Companies involved in weapons, gambling and tobacco, and those on the Norwegian Ethics Council list, are excluded.

Information (Source: Amundi)

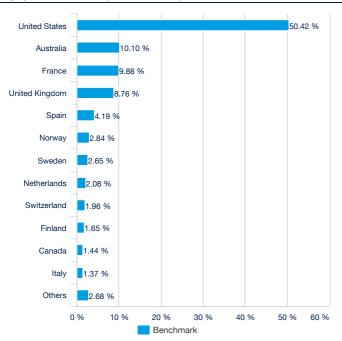
Asset class : **Equity** Exposure : **International**

Holdings: 151

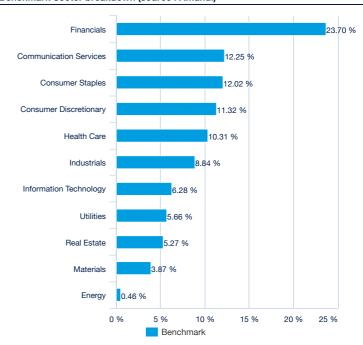
Top 10 benchmark holdings (source : Amundi)

	% of assets (Index)
PVH CORP	1.05%
LYFT INC-A	1.05%
DOORDASH INC - A	0.99%
UBER TECHNOLOGIES INC	0.96%
SHOCKWAVE MEDICAL INC	0.94%
TARGET CORP	0.93%
META PLATFORMS INC-CLASS A	0.93%
CITIGROUP INC	0.89%
AMERICAN EXPRESS	0.88%
SALESFORCE COM	0.85%
Total	9.48%

Geographical breakdown (Source: Amundi)



Benchmark Sector breakdown (source : Amundi)





Lyxor Global Gender Equality (DR) UCITS ETF - Acc





Listing data (source : Amundi)

Place	Hours	CCY	Mnemo	Bloomberg Ticker	Bloomberg iNAV	Reuters RIC	Reuters iNAV
Nyse Euronext Paris	9:00 - 17:30	EUR	ELLE	ELLE FP	ELLEEUIV	LYELLE.PA	ELLEEUIV
London Stock Exchange	9:00 - 17:30	USD	ELLE	ELLE LN	ELLEUSIV	LYXELLE.L	ELLEUSIV
London Stock Exchange	9:00 - 17:30	GBP	ELLE	GEND LN	GENDIV	GEND.L	GENDIV
Deutsche Börse	9:00 - 17:30	EUR	ELLE	VOOM GY	ELLEEUIV	VOOM.DE	ELLEEUIV
Berne Exchange	9:00 - 17:30	CHF	ELLE	ELLE BW	-	ELLE.BN	-

Principal characteristics (Source: Amundi)

Fund structure	SICAV under Luxembourg law				
UCITS compliant	UCITS				
Management Company	Amundi Asset Management				
Administrator	SOCIETE GENERALE LUXEMBOURG				
Custodian	SOCIETE GENERALE LUXEMBOURG				
Independent auditor	DELOITTE S.A., LUXEMBOURG				
Share-class inception date	12/10/2017				
Share-class reference currency	USD				
Classification	Not applicable				
Type of shares	Accumulation				
ISIN code	LU1691909508				
Minimum investment to the secondary market	1 Share(s)				
Frequency of NAV calculation	Daily				
Ongoing charges	0.20% (realized) - 26/09/2022				
Entry charge (maximum)	0.50%				
Exit charge (maximum)	0.50%				
Fiscal year end	October				

Index Providers

Lyxor Global Gender Equality (DR) UCITS ETF is not sponsored, promoted, sold or supported in any other manner by Solactive AG nor does Solactive AG offer any express or implicit guarantee or assurance either with regard to the results of using the Index and/or Index trade mark or the Index Price at any time or in any other respect. The Index is calculated and published by Solactive AG.

Solactive AG uses its best efforts to ensure that the Index is calculated correctly. Irrespective of its obligations towards the issuer, Solactive AG has no obligation to point out errors in the Index to third parties including but not limited to investors and/or financial intermediaries of Lyxor Global Gender Equality (DR) UCITS ETF.

Neither publication of the Index by Solactive AG nor the licensing of the Index or Index trade mark for the purpose of use in connection with Lyxor Global Gender Equality (DR) UCITS ETF constitutes a recommendation by Solactive AG to invest capital in Lyxor Global Gender Equality (DR) UCITS ETF nor does it in any way represent an assurance or opinion of Solactive AG with regard to any investment in Lyxor Global Gender Equality (DR) UCITS ETF.



Lyxor Global Gender Equality (DR) UCITS ETF - Acc





Important information

This document is of a commercial nature and not of a regulatory nature.

It is each investor's responsibility to ascertain that it is authorised to subscribe, or invest into this product.

Prior to investing in the product, investors should seek independent financial, tax, accounting and legal advice.

Lyxor Global Gender Equality (DR) UCITS ETF is an investment company with Variable Capital (SICAV) incorporated under Luxembourg Law, listed on the official list of Undertakings for Collective Investment, authorised under Part I of the Luxembourg Law of 17th December 2010 (the "2010 Law") on Undertakings for Collective Investment in accordance with provisions of the Directive 2009/65/EC (the"2009 Directive") and subject to the supervision of the Commission de Surveillance du Secteur Financier (CSSF). The product is a sub-fund of Lyxor Global Gender Equality (DR) UCITS ETF and has been approved by the CSSF and has been notified to the AMF to be marketed in France. Amundi Asset Management ("Amundi AM") recommend that investors read carefully the "risk factors" section of the product's prospectus and the "Risk and reward" section of the Key Investor Information Document (KIID). The prospectus in English and the KIID in French are available free of charge on www.amundietf.com or upon request to info@amundietf.com

The attention of investors is drawn to the fact that, the prospectus is only available in English.

Units of a specific UCITS ETF managed by an asset manager and purchased on the secondary market cannot usually be sold directly back to the asset manager itself. Investors must buy and sell units on a secondary market with the assistance of an intermediary (e.g. a stockbroker) and may incur fees for doing so. In addition, investors may pay more than the current net asset value when buying units and may receive less than the current net asset value when selling them.

Updated composition of the product's investment portfolio is available on www.amundietf.com. In addition, the indicative net asset value is published on the Reuters and Bloomberg pages of the product, and might also be mentioned on the websites of the stock exchanges where the product is listed.

There is no guarantee that the fund's objective will be met. The fund may not always be able to replicate exactly the performance of the index (or indices).

This product includes a risk of capital loss. The redemption value of this product may be less than the amount initially invested. In a worst case scenario, investors could sustain the loss of their entire investment.

The index referred to herein (the "Index") is not sponsored, approved or sold by Amundi Asset Management ("Amundi AM"). Amundi AM shall not assume any responsibility in this respect. The accuracy, completeness or relevance of the information which has been drawn from external sources is not guaranteed although it is drawn from sources reasonably believed to be reliable. Subject to any applicable law, Amundi AM shall not assume any liability in this respect. The market information displayed in this document is based on data at a given moment and may change from time to time.

THIS DOCUMENT DOES NOT CONSTITUTE AN OFFER FOR SALE OF SECURITIES IN THE UNITED STATES OF AMERICA. THE PRODUCT HEREIN DESCRIBED WILL NOT BEREGISTERED UNDER THE U.S. SECURITIES ACT OF 1933, AS AMENDED (THE "U.S. SECURITIES ACT") AND MAY NOT BE OFFERED OR SOLD IN THE UNITED STATES OF AMERICAWITHOUT BEING REGISTERED OR BEING EXEMPTED FROM REGISTRATION UNDER THE U.S. SECURITIES ACT.

This factsheet is issued by Amundi Asset Management, société anonyme à directoire et conseil de surveillance having its registered office at 91-93, boulevard Pasteur, 75015Paris (France), 419 223 375 RCS Nanterre, authorized and regulated by the Autorité des marchés financiers (AMF). Amundi AM is represented in the UK by Amundi Asset Management UK LLP, which isauthorized and regulated by Financial Conduct Authority in the UK.

